ATX INTERIOR

THE WORLD IN YOUR EYES



EXQUISITE AND EYE-CATCHING

The ATX Interior perfectly complements any stylish interior. Its elegant Terra finish and gracefully crafted wooden tripod are a sight to behold. This ATX edition has been specially designed for indoor use and is only available as a complete set:

- · ATX Interior eyepiece module
- 85 mm Interior objective module
- · WT Interior wooden tripod with integrated tripod head

In addition to its elegant design, the ATX Interior impresses with the unique optical brilliance of the ATX spotting scope series.



Recognizing the smallest detail thanks to SWAROVISION technology
25-60x magnification for maximum flexibility during observation
Large field of view combined with large zoom range
Comfortable viewing thanks to angled view and intuitive handling

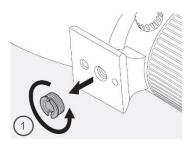


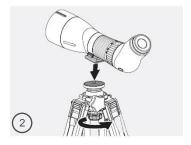
The WT Interior tripod is equipped with a fixed aluminum tripod head and a spirit level for fast yet precise adjustments. The tripod is extremely weatherproof and waterproof thanks to the special processing of the wood and its multilayered protective coating, which means it can also be used outdoors.

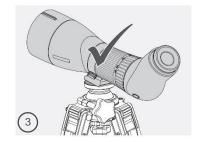
ATX INTERIOR

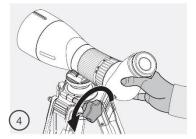
THE WORLD IN YOUR EYES

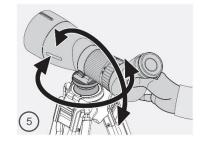


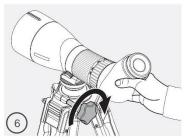












ATX Interior		
Magnification		25-60x
Effective objective lens diameter (mm)		85
Exit pupil diameter (mm)		3.4-1.4
Exit pupil distance (mm)		20
Field of view (m/1,000 m) / (ft/1,000 yds)		41-23 / 124-68
Field of view / field of view for eyeglass wearers (degrees)		2.37-1.30 / 2.37-1.30
Field of view, apparent (degrees)		57-71
Shortest focusing distance (m) / (ft)		3.6 / 11.8
Diopter correction at ∞ (dpt)		> 5
Light transmission (%)		86
Objective filter thread		M87x0.75
Length with eyecups twisted in (mm) / (in)		372 / 14.6
Approx. weight of ATX 85 (g) / (oz)		1910 / 67.4
Color		Armoring in Terra, eyecup and objective scope in bronze
Wooden tripod	Weight / load capacity (kg) (lbs.)	3.1 / 12.0 6.83 / 26.46 21 / 141
	Minimum height / maximum height (cm) (in)	21 / 141 8 / 55
	Fixing screw (in)	3/8"
	Swivel range of leveling ball (degrees)	30° in all directions
	Splay angle approx. (degrees)	20°, 40°, 60°, 80°, 100°
	Transport length (cm) / (in)	86 / 34
	Color / type of wood	Walnut / ash

Optical coatings: SWAROTOP, SWARODUR, SWAROCLEAN · Submersion tightness (m) / (ft): 4/13 Functional temperature (°C) / (°F): -25 to +55 / -13 to +131 · Storage temperature (°C) / (°F): -30 to +70 / -22 to +158

The ATX Interior's optical and mechanical parameters are the same as the ATX 25-60x85 spotting scope launched in 2012. Therefore it can also be used in combination with the phone adaptors and the TLS APO.